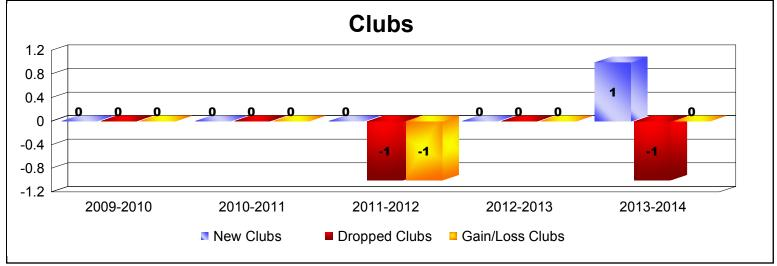
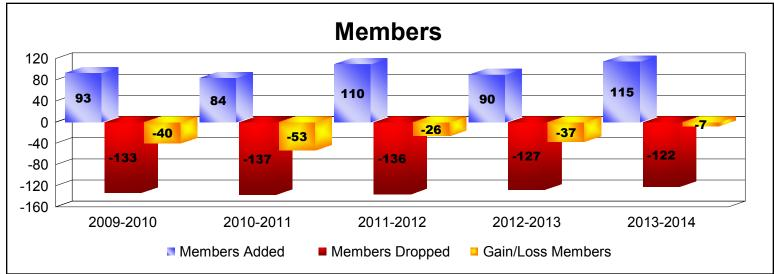
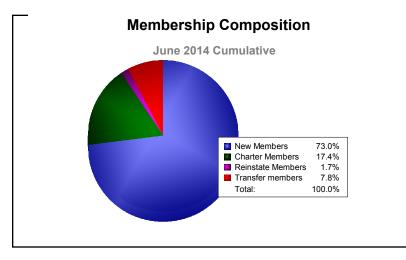
District 14 D

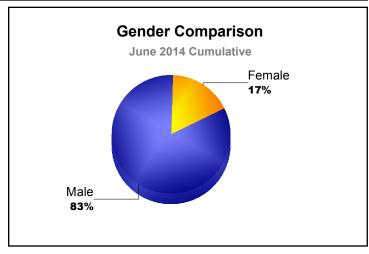
As of June 2014 Cumulative

Year	New Clubs	Dropped Clubs	Gain/ Loss Clubs	New Members	Charter Members	Reinstate Members	Transfer Members	Total Member Added	Total Members Dropped	Gain/ Loss Members
2009-2010	0	0	0	83	0	4	6	93	-133	-40
2010-2011	0	0	0	79	0	1	4	84	-137	-53
2011-2012	0	-1	-1	96	0	5	9	110	-136	-26
2012-2013	0	0	0	79	0	6	5	90	-127	-37
2013-2014	1	-1	0	84	20	2	9	115	-122	-7
Average	0	0	0	84	4	4	7	98	-131	-33









MBR0065 Page 1 of 1 9/2/2014 12:28:33PM